

2023 PROGRAMME

THURSDAY 23RD FEBRUARY

7.30pm Village Hall

'THE JOURNEY TO REWILDING KNEPP VICTORIAN WALLED GARDEN'

by Charlie Harpur, Head gardener.

A fascinating illustrated talk on the redevelopment of the derelict Victorian walled garden which has been redesigned and constructed, continuing the rewilding theme.

THURSDAY 30TH MARCH

7.30pm Village Hall

VEGETABLE GROWING TECHNIQUES, IDEAS AND ADVICE

Barry Newman will be returning with another of his popular talks. He will be sharing useful information to both the beginner and experienced gardener. His talk will include bed preparation, variety choice, growing methods and crop protection together with pest and disease control.

THURSDAY 27TH APRIL

7.30pm Village Hall

'OUT ON A LIMB'

Lesley Baker, a Tree Surgeon from Southwick will be giving us a humorous and practical talk of tales in the life of a tree surgeon. This will be followed by a short Quiz so I hope you'll all be paying attention!!!

SUNDAY 7TH MAY

FAMILY FUN DAY ON KING GEORGE V PLAYING FIELDS

Held in the afternoon to celebrate the Coronation of King Charles III.

THURSDAY 29[™] JUNE at 6.30pm

A VISIT TO CROSSLANDS FLOWER NURSERY NEAR ARUNDEL

A 2hr guided tour by Ben Cross who came to talk to us last year about his Alstromeria Nursery. Flowers will be for sale.

SATURDAY 12TH AUGUST

THE SUMMER SHOW 2pm in the Village Hall

THURSDAY 26TH OCTOBER

7.30pm Village Hall


GROWING FLOWERS FOR CUTTING

Sophie Leathart was a free lance florist for over 30 yrs. She now works for a small Iris nursery and has helped stage Iris exhibits at the Chelsea Flower Show. She has run a cutting garden for 3 years and is interested in sustainable floristry. Sophie will be giving us a floral demonstration after her talk using seasonal flowers and foliage from the garden and countryside.

THURSDAY 30TH NOVEMBER

7.30pm Village Hall ANNUAL GENERAL MEETING & SOCIAL EVENING

FRONT COVER DESIGNED BY ALISON JAMES



PARTRIDGE GREEN HORTICULTURAL SOCIETY

Founded in 1947 as the Partridge Green Village Produce Association

Affiliated to;

THE ROYAL HORTICULTURAL SOCIETY

THE NATIONAL VEGETABLE SOCIETY

THE DAHLIA SOCIETY

MEMBERSHIP £4.00 Single / £7.00 Family

OFFICIALS OF THE ASSOCIATION 2023

PRESIDENT MR BARRY NEWMAN

VICE PRESIDENT MRS.I IBBY TATE-HARTE

CHAIRPERSON MRS YVONNE NEWMAN Well Cottage, Littleworth Lane 01403 711598

SECRETARY **MRS SUSIE JACOBSEN** Rookcross Cottage, West Grinstead 15 Forrester Road, Partridge Green 01403 711763

VICE CHAIRMAN & TREASURER MR JIM DUNTON 01403 710158

SHOW SECRETARY **MRS LYNDA MARTIN Danefold House, Littleworth Lane** 01403 864329

COMMITTEE MEMBERS MRS LIBBY TATE HARTE, MRS LINDA SMITH, MRS EDNA HALL, MRS IDA EVANS, MR IAN JAMES, MRS NICKY DE LITTLE, **MRS KARINA JARVIS, MRS MARIE BARKER**

THE 2023 YEARBOOK


Welcome to our 2023 Yearbook. We hope you enjoy looking through the categories for our Summer Show and will find something that will interest you. There is something for everyone, from the novice to the experienced. It's great fun on the day and you may be rewarded for your hard work.

If showing is not for you come along to our friendly meetings. We have a variety of talks this year from vegetable and cut flower growing to rewilding a Victorian walled garden and.....one not to be missed 'Food of the Gods', the history of chocolate. We will also be visiting a local Alstromeria Nursery. Full details of all of our events are at the front of this book.

We are very grateful to Tates, owners of The Old Barn Nursery who again have generously given all of our members a discount card. We hope you will be able to put this to good use. We look forward to seeing you in 2023 and hope that you have a successful and productive arowing year.

Yvonne and the Committee

PARTRIDGE GREEN HORTICULTURAL SOCIETY



Schedule for SUMMER SHOW

(Open to non-members)

SATURDAY 12TH AUGUST 2023

Staging 9am until 10.30am Judging 11am Show opens to the Public @ 2pm Cup presentations @ 4pm Raffle & Auction @ 4.15pm

SCHEDULE

PLEASE DO NOT HESITATE TO ASK THE SHOW SECRETARY OR A COMMITTEE MEMBER IF YOU ARE NOT CLEAR ON ANY OF THE RULES AND GUIDANCE. CONTACTS ON OPENING PAGES

SECTION 1 – VEGETABLES & FRUIT

***For numbers for **ANY OTHER** vegetable or fruit as in 16 & 20 please refer to Vegetable and Fruit Display on the last page.

Guidance for Exhibitors of Vegetables and Fruit

- Uniformity of size and shape is very important; the biggest may not be the best.
- All entries should be clean; root vegetables should be washed but never scraped or brushed.
- Beetroot, Carrots and Parsnips should be cut to leave tops of leaves and stalk which should be tied.
- Rhubarb should also have 3" of leaf remaining.
- Runner Beans and Dwarf Beans should be exhibited with stalk attached.
- Tomatoes shown with calyx attached.
- Onions and Shallots should be ripe, firm and uniform with roots cut off, tops cut back and bound with raffia.
- Potatoes should be medium sized for the cultivars and equally matched with no scab, pests, diseases or deep eyes.
- Cabbages and Cauliflowers should have solid heads of even size. Cauliflowers should have leaves cut back to the front of the curd.
- Courgettes may be shown with or without flowers with stems trimmed to 1cm approximately above the fruit
- 1. Four Dwarf Beans
- 2. Four Runner Beans
- 3. Three Beetroot
- 4. Three Carrots
- 5. Four Pea Pods
- 6. Two Cucumbers The N.V.S. Medal will be awarded to the winner of this category
- 7. Two Leeks
- 8. Three Courgettes
- 9. Four Onions
- 10. Vegetable Disaster
- 11. Two Garlic Bulbs
- 12. Four Potatoes
- 13. Biggest Cabbage
- 14. Four Tomatoes
- 15. Ten cherry/small fruited tomatoes
- 16. Dish of any other Vegetable NOT mentioned above (for numbers please refer to Vegetable & Fruit Displayed' on back page)
- 17. Plate of four apples
- 18. Plate of twelve berried fruit with stalks attached
- 19. Plate of four stoned fruit with stalks attached
- 20. A plate of any other fruit NOT mentioned above (for numbers please refer 'Vegetable & Fruit Displayed' on back page)

- 21. Four Runner Beans NOVICE ONLY (See Rule 13)
- 22. Four Tomatoes NOVICE ONLY (see rule 13)
- 23. Four dwarf beans NOVICE ONLY
- 24. Four Potatoes NOVICE ONLY
- 25. Three Courgettes NOVICE ONLY
- Heaviest root of Potatoes grown in a bag. (Potato and bag provided at the March meeting.) Complete bag as grown to be bought to the Show for weighing. Foliage may be removed.

"

u

27. COLLECTION OF VEGETABLES IN A BASKET OR TRUG Basket of vegetables for the kitchen arranged for effect. Not to exceed 18"x12"

SECTION 2 – FLOWERS

Guidance for Exhibitors of Flowers

- Check the Schedule carefully for the type of cultivars, colour, size and number of blooms required. In some classes extra foliage is allowed, otherwise use only the flowers own foliage.
- Flowers should be fresh, fully developed, good quality blooms. They should be true to type, of good colour, well angled and evenly spaced on strong stems. Flower and foliage should be free of blemishes.
- Choose a vase (supplied by the Society on show day) which is in proportion to the number and height of stems and display each bloom to advantage. Don't forget the water and remember the Judge will pick up every vase.
- When exhibiting Sweet Peas, Roses, Dahlias and Gladioli, the variety should be displayed if known.
- If possible please name variety of Roses, Dahlias & Gladioli

ROSES

- 28. One large Exhibition HT Rose Any colour
- 29. Two Sprays of cluster flowered Floribunda Rose
- 30. Most highly scented Rose (judged on scent only)
- 31. Two large HT Roses any type or varieties
- 32. Mixed Garden Roses arranged in a bowl or jug (Max.width 30cm/12")

DAHLIAS

- 33. Three blooms, Small or Medium (115mm 220mm / 6" 8.5" diameter)
- 34. Three blooms, Pompon and or Miniature (up to 115mm / 6" diameter)
- 35. One bloom Small or Medium (115mm 220mm / 6" 8.5" diameter)
- 36. One bloom Pompon or Miniature (up to 115mm / 6" diameter)
- 37. Three blooms any Dahlia , (can be mixed) NOVICE (See Rule 13)

GLADIOLI

- 38. One spike medium or small flowered
- 39. Two Spikes, any variety/ies
- 40. One spike NOVICE ONLY

SUMMER FLOWERS

- 41. A flowering tuberous Begonia. max 7" pot.
- 42. Vase of five stems of one variety, any garden flower not mentioned elsewhere in the schedule.
- 43. A specimen flowering pot plant not mentioned elsewhere in the schedule max 7" pot.
- 44. A bunch of mixed culinary herbs in a container. (without flowers) Please name if possible.
- 45. Vase of 5 Dianthus (Pinks)
- 46. Vase of 3 Hydrangea flower stems (any variety)
- 47. Vase of 5 Sweet Peas.
- 48. Largest single flower head
- 49. One specimen succulent or cacti- one plant in a pot not exceeding 7"
- 50. One branch of flowering shrub.
- 51. One specimen garden flower.
- 52. One specimen foliage plant max 7" pot.
- 53. A vase of Hosta leaves (Max width 30cms / 12")

54. PARTRIDGE GREEN TOP VASE COMPETITION

To be displayed in an area 24" sq. A vase of mixed flowers containing a total of between 5 and 10 items taken from a minimum of two different kinds of plants. <u>These must show flowers</u> **ONLY (not seed heads or berries) and no accessories are permitted.**

Guidance for Exhibitors of Floral Art

- Floral Art arrangements should be displayed in water retaining material unless otherwise specified.
- An exhibit is plant material with or without accessories using fresh flowers and foliage except when otherwise stated.
- Materials may be bought.
- **EXHIBITS MUST NOT EXCEED THE SIZE SPECIFIED**. If the dimension is as overall (as with a miniature or petite exhibit) the height, depth and width are all taken into account

SECTION 3 – FLORAL ART

- 55. 'All things bright and beautiful' wild flowers and foliage arranged in a basket 12"/30cms MAX wide
- 56. 'Fit for a King'- table arrangement with candle 12"/30cms MAX wide.
- 57. 'Hot and Spicy' 18"/45cms MAX wide
- 58. 'Junk Shop' 24"/60cms MAX wide.

Guidance for Exhibitors in Domestic Section

Preserves: -

- Use plain glass jars, <u>NO Commercial jars or lids to be used</u>. State type of preserve and full date of manufacture.
 Jams, Marmalades or Jellies –new twist top or waxed disc covered with cellophane top (when cold).
- Lemon Curd Waxed disc with cellophane cover.

Vinegar preserves – twist top with plastic lining or pliable press-on top. Must be at least 3 months old before exhibiting.

• Make sure all jars are full to the top.

- No packet mixes should be used and no item to be displayed in the container in which it was cooked unless otherwise stated.
- All cooked entries must be covered in cling film.
- Wine should be displayed in a plain glass bottle with an easily removable white-topped "T" cork. The wine should be named and dated using a small adhesive label

SECTION 4 – DOMESTIC

- 59. One Jar of Raspberry Jam (not less than 340g/12ozs)
- 60. One Jar of any Jam not mentioned in this section (not less than 340g/12ozs)
- 61. One Jar of Strawberry Jam (not less than 340g/12ozs)
- 62. One Jar of Blackcurrant Jam (not less than 340g/12ozs)
- 63. One Jar of Jelly made from foraged food (227g/8oz approx)
- 64. One Jar of Lemon Curd (227g/8oz approx)
- 65. One Jar of Marmalade (not less than 340g/12ozs)
- 66. One Jar of Chutney (not less than 340g/12ozs)
- 67. One Jar of Honey
- 68. Victoria Sandwich using the 3 egg recipe given
- 69. Gingerbread using the recipe given
- 70. Coffee and Walnut Cake using own recipe
- 71. Leek Flan using the recipe given
- 72. A Trifle in a glass Bowl using own recipe
- 73. Four Savoury Scones please show recipe with exhibit- no fish
- 74. A Bread Loaf of your choice (baked at least the previous day)
- 75. 'Free from Cake' please show recipe with exhibit
- 76. Four Crown Biscuits
- 77. Three free-range hens eggs.
- 78. Bottle of homemade Wine.
- 79. Bottle of foraged fruit infused Spirit
- 80. Bottle of non alcoholic drink

Guidance for Exhibitors in Photography Section

- Photos may be digitally enhanced, but not manipulated.
- Classes are not open to professional photographers, and photos must not have been bought or offered for sale.
- Maximum size 7" x 5"
- Photos not to be mounted

SECTION 5 – PHOTOGRAPHY

- 81. Family Day JUNIOR CLASS 16 years and under
- 82. King for a Day
- 83. Sparkle
- 84. Bluebells
- 85. Well Worn

Guidance for Exhibitors in Handicraft Section

- All exhibits not to have been previously shown
- Handicrafts must have been completed in the previous two years and not previously shown.

SECTION 6 – HANDICRAFTS

- 86. A soft craft, e.g. embroidery, tapestry, quilting, cross stitch, patchwork, lace. (not paper)
- 87. Hard craft, e.g. wood, ceramic, pottery, metal. (width not to exceed 60cms/24")
- 88. A Picture using any medium not mentioned elsewhere- 45cms/18" Max
- 89. A Limerick entitled 'The New King'.(5 lines, may be typed or handwritten)
- 90. A Handmade Greetings Card use of computer allowed
- 91. An item of knitting or crochet reusing old material.
- 92. Something new made from something old please display a photograph of the original article
- 93. A gift wrapped parcel using own hand decorated paper MAX size 12"x12"x 8" / 30cms x 30cms x 20cms .
- 94. A Summer Wreath
- 95. A design for the front cover of the 2024 Yearbook (A5) All ages
- 96. Handwriting (not calligraphy) on an A4 sheet see next page for text

SECTION 7 – CHILDREN'S

PLEASE STATE AGE ON ALL EXHIBITS.

Age up to and including 11Yrs

- 97. Design and make a Crown
- 98. Picture of my family- any medium
- 99. A decorated stone
- 100. Four Peppermint Creams
- 101. A creature made from vegetables and fruit
- 102. Three Raspberry Buns
- 103. A Miniature Garden in a Seed Tray
- 104. Four Radish
- 105. An invitation card to the Kings Coronation use of computer allowed

Handwriting

The Railway Children

When we climbed the slopes of the cutting We were eye-level with the white cups Of the telegraph poles and the sizzling wires.

Like lovely freehand they curved for miles East and miles west beyond us, sagging Under their burden of swallows.

We were small and thought we knew nothing Worth knowing. We thought words travelled the wires In the shiny pouches of raindrops,

Each one seeded full with the light Of the sky, the gleam of the lines, and ourselves So infinitesimally scaled We could stream through the eye of a needle.


By Seamus Heaney

PHOTOGRAPHS

Please note that the Show is a popular local event and there may be a range of photographers taking photos. These images may be used in a variety of ways, personal use, publicity and reporting and on the Society's website. If any person has an objection to having their image used they may contact a committee member at the time of the Show. Please note the Society can only be responsible for photographs officially taken on their behalf.







SHOW ENTRY FORM

SATURDAY 12TH AUGUST 2023

PARTRIDGE GREEN VILLAGE HALL

Staging 9-10.30am

Judging 11am

Doors open to the public at 2pm

SUMMER SHOW ENTRY FORM 2023 Or enter online @ www.pghorticulturalsociety.org

| Name of Exhibitor: | |
|-------------------------|-------------|
| Address and Tel number: | |
| No. of Classes entered | .Entry paid |

Contact no. and email address :....

Entry fees: Members – 20p/Non members 40p. Children free. Late entries accepted <u>BEFORE</u> 10am on Sat 12th August @ 50p per entry

| 1 | 2 | 3 | 4 | 5 | 6 | 7 | 8 | 9 | 10 |
|-----|-----|-----|-----|-----|-----|----|----|----|-----|
| 11 | 12 | 13 | 14 | 15 | 16 | 17 | 18 | 19 | 20 |
| 21 | 22 | 23 | 24 | 25 | 26 | 27 | 28 | 29 | 30 |
| 31 | 32 | 33 | 34 | 35 | 36 | 37 | 38 | 39 | 40 |
| 41 | 42 | 43 | 44 | 45 | 46 | 47 | 48 | 49 | 50 |
| 51 | 52 | 53 | 54 | 55 | 56 | 57 | 58 | 59 | 60 |
| 61 | 62 | 63 | 64 | 65 | 66 | 67 | 68 | 69 | 70 |
| 71 | 72 | 73 | 74 | 75 | 76 | 77 | 78 | 79 | 80 |
| 81 | 82 | 83 | 84 | 85 | 86 | 87 | 88 | 89 | 90 |
| 91 | 92 | 93 | 94 | 95 | 96 | 97 | 98 | 99 | 100 |
| 101 | 102 | 103 | 104 | 105 | 106 | | | | |

Please circle the classes you wish to enter and either post or hand-deliver your entry to one of the following **<u>BEFORE THURSDAY 10th August</u>**. One entry form per person please

Mrs L. Tate-Harte Hedgeways, Mill Lane Partridge Green. Mrs Y Newman Well Cottage, Littleworth Lane Partridge Green. RH13 8JX

Mr J. Dunton 15 Forrester Road Partridge Green RH13 8BJ

I hereby agree to abide by the Rules of the Show and wish to exhibit in the class/classes as marked.

SUMMER SHOW ENTRY FORM 2023 Or enter online @ www.pghorticulturalsociety.org

Name of Exhibitor: Address and Tel number: No. of Classes entered......Entry paid.....

Contact no. and email address :....

Entry fees: Members – 20p/Non members 40p. Children free. Late entries accepted <u>BEFORE</u> 10am on Sat 12th August @ 50p per entry

| 1 | 2 | 3 | 4 | 5 | 6 | 7 | 8 | 9 | 10 |
|-----|-----|-----|-----|-----|-----|----|----|----|-----|
| 11 | 12 | 13 | 14 | 15 | 16 | 17 | 18 | 19 | 20 |
| 21 | 22 | 23 | 24 | 25 | 26 | 27 | 28 | 29 | 30 |
| 31 | 32 | 33 | 34 | 35 | 36 | 37 | 38 | 39 | 40 |
| 41 | 42 | 43 | 44 | 45 | 46 | 47 | 48 | 49 | 50 |
| 51 | 52 | 53 | 54 | 55 | 56 | 57 | 58 | 59 | 60 |
| 61 | 62 | 63 | 64 | 65 | 66 | 67 | 68 | 69 | 70 |
| 71 | 72 | 73 | 74 | 75 | 76 | 77 | 78 | 79 | 80 |
| 81 | 82 | 83 | 84 | 85 | 86 | 87 | 88 | 89 | 90 |
| 91 | 92 | 93 | 94 | 95 | 96 | 97 | 98 | 99 | 100 |
| 101 | 102 | 103 | 104 | 105 | 106 | | | | |

Please circle the classes you wish to enter and either post or hand-deliver your entry to one of the following **<u>BEFORE THURSDAY 10th August</u>**. One entry form per person please

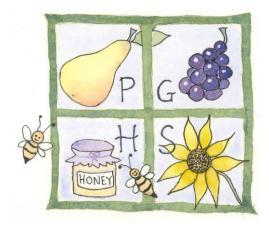
Mrs L. Tate-Harte Hedgeways, Mill Lane Partridge Green. Mrs Y Newman Well Cottage, Littleworth Lane Partridge Green RH13 8JX

Mr J. Dunton 15 Forrester Road Partridge Green RH13 8BJ

I hereby agree to abide by the Rules of the Show and wish to exhibit in the class/classes as marked.

Signed:....

| REMEMBER Please 🗸 bo | x |
|----------------------|---|
| Member | |
| New member | |
| Non member | |



SHOW ENTRY FORM

SATURDAY 12TH AUGUST 2023

PARTRIDGE GREEN VILLAGE HALL

Staging 9-10.30am

Judging 11am

Doors open to the public at 2pm

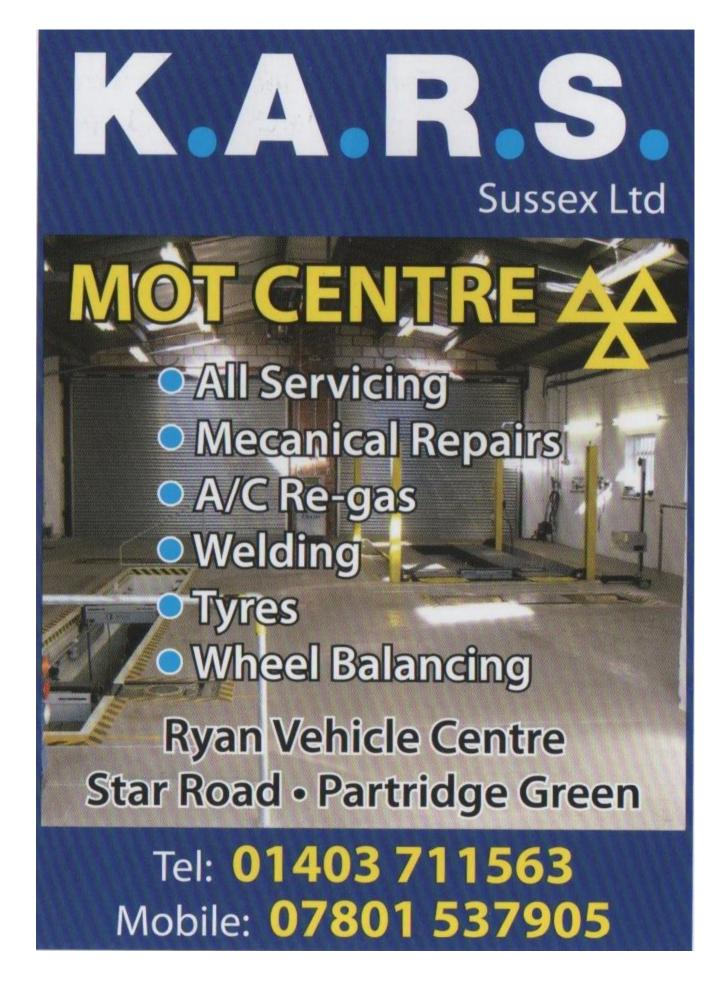


CUPS, TROPHIES AND AWARDS

| TILLMAN CUP N.V.S MEDAL FEDERATION CUP BARNCO CUP THE BOB DUBBINS CUP R.H.S. BANKSIAN MEDAL | for most points in Vegetable Section for the winner of Class No. 6 for most points in Rose Section for most points in Summer Flowers Section for the best flower exhibit for the winner of the largest total of points in the horticultural classes. A competitor who has won a Banksian Medal in 2019 or 2022 is not eligible for this award. |
|---|--|
| 2018 – M | rs L. Martin |
| 2019 – M | rs G. O'Reilly |
| 2022 – M | r Nigel Harper |
| CLUB BOWL MAY HEMSLEY CUP KITCHEN GARDEN CUP HEMSLEY MEM. CUP ALICE BEAN CUP POPE WINE TANKARD PHOTOGRAPHIC AWARD JUNIOR PHOTOGRAPHIC CUP NEW MEMBERS CUP BROAD TROPHY MARJORIE RHODES CUP THE DAHLIA CUP MICKY & NED MCLEAN CUP LITTLEWORTH CUP THE JACK HEMSLEY AWARD JOHN ANDERSON AWARD (incl. 1 yrs free membership) CHILDRENS TROPHIES | for most points in the Floral Art Section for class 77 - eggs for most points in Classes 21 - 25 for most points in Classes 59 - 67 for most points in Classes 68 - 76 for most points in Classes 78 - 80 for most points in Photography Section for the Junior winner in the Photographic Section for most points in Show by a new member for the best exhibit in the Show for Handicrafts for Gladiolus for the Potato Bag Challenge for the Top Vase Competition for the most points given to a non member for the most points up to and including 7 years for the most points 8-10 years old |

WEST GRINSTEAD CUP : for the Member gaining the most points in the Show. This Cup is restricted to Members living in the Parish of West Grinstead and will be presented at the A.G.M. in November. Once won, it cannot be won again in the following two years.

2018 – Mrs C. Clark 2019 – Mrs L. Martin 2022 – Mr Nigel Harper



PARTRIDGE GREEN HORTICULTURAL SOCIETY SHOW RULES 2023

- 1: The show will be open to all gardeners who maintain a garden or grow plants, flowers, fruit or vegetables for pleasure and enjoyment and not solely for his or her livelihood.
- 2: No person may make more than one entry in any one class.
- 3: Vases can be provided if required, but exhibitors may provide their own dishes and vases.
- 4: All exhibits must be as schedule.
- 5: Prizes shall be awarded at the discretion of the Judges. In all classes the judges shall have the power to withhold the first prize altogether from any exhibit that is in their opinion unworthy of a first prize and likewise for second and third prizes. The judges' decision is final.
- 6: The hall will be open at 9am on the day of the show. Doors close at 10.25am and all exhibits must be staged by 10.30am when the hall will be cleared for judging.
- 7: No exhibit shall be removed before the presentation of prizes has been made.
- 8: Any exhibit not claimed by 4.15pm will be sold by auction and proceeds paid to the association.
- 9: Points for cups are First 5 points, Second 3 points, Third 1 point.
- 10: All Horticultural exhibits will be judged according to the rules of the Society.
- 11: While the committee will take every possible care of exhibits, they will not be responsible for any loss or damage.
- 12: Each exhibit must be the bona-fide property of the exhibitor and must have been grown or made by him or her or in his or her possession at least three months prior to the date of the show. All exhibitors shall sign a declaration to this effect if required to do so. The committee reserve the right to inspect an exhibitor's garden before or after the show. This does not apply to Floral Art unless otherwise stated.
- 13: NOVICE CLASSES are open to exhibitors who have NOT already won a first prize in that particular class in any previous show promoted by this Society.
- 14: Any complaint about an exhibit must be brought by the exhibitor to the Chairman before 3.30pm on the day of the show.
- 15: All cups and awards are challenge trophies and may not be won outright except for the Special Awards: Cups are open to all members. The Non Members award will be awarded to the non member with a free single year's subscription. This can only be won once.
- 16: Special Awards will be awarded, one for each section in the show, judged as the best exhibit in that section. Best in Show will be judged from these awards.
- 17: In the Rose classes the definition of the term "cluster flowered" includes modern shrub roses of all kinds, climbers and ramblers.
- 18: Where plant pot size is stipulated, diameter to be measured internally just below collar.
- 19: The West Grinstead Cup is for the member gaining the most points in the Show. This cup is restricted to members living in the parish of West Grinstead and the presentation will be made at the A.G.M. in November. Once won, it cannot be won again in the following two years.

FREEMAN BROTHERS FUNERAL DIRECTORS

9 North Parade, Horsham RH12 2BP 01403 254590

Independent and family-run since 1855

- Professional and caring servicePre-payment scheme available
 - Beautiful and calm Chapel of Rest
 - Monumental masonry services available
 - Fleet of modern vehicles
 - Full disabled access



Branches also at: 31 High Street, Billingshurst, 25 & 27 Brighton Road, Southgate, Crawley and 126 High Street, Hurstpierpoint

mail@freemanbrothers.co.uk |

www.freemanbrothers.co.uk

RECIPES

Class 68. Victoria Sandwich

Ingredients

3 large chicken eggs and the same weight in caster sugar, margarine and S.R.Flour. Raspberry jam. Sprinkling of caster sugar

Method Cream margarine and sugar and beat in eggs one at a time. Fold in sifted flour. Put into two 7inch greased and base lined tins and cook at 375F/190C/Gas 5 for approx 20 min. Use the raspberry jam for filling and finish with a light sprinkling of caster sugar.

Class 69. Gingerbread

Ingredients

55g Black Treacle, 55g Golden Syrup, 125g Butter, 125g Demerara Sugar, 175g Plain Flour, 1 tsp. Bicarb. of Soda, 2 tsps. Ground Ginger, 1 egg (beaten), **1/2** tsp Mixed Spice, ¼ pint of Milk.

Method

Pre heat oven to 350F/180C/160CFan, Gas 4.

Grease and base line a 2lb loaf tin. Heat the treacle, syrup butter and sugar until boiling. Mix the flour with bicarb. of soda, mixed spice and ginger. Gradually stir in the syrup mixture followed by the egg and milk. Stir well to form a batter and pour into the loaf tin. Bake for approx 40 minutes. Store for approx 3 days to allow the flavours to mature and mellow.

Class 71. Leek Tart

Ingredients

For the pastry:- 115g (4ozs) Plain Flour, 25g (1oz) Lard, 3 tbsp Butter, For the filling:- 25g (1oz) Butter, 2 Large or 3 Small Free Range Eggs, 225g (9ozs) Leeks, 150 ml Single Cream, 25g(1 oz) Grated Cheese, a pinch of Grated Nutmeg. Preheat oven to Gas 5/ Electric 190C/170C Fan.

Method for the pastry

Sift the flour, rub in the butter and lard and mix to a stiff dough with cold water.Roll out the dough on a lightly floured surface and line a 20cm flan ring. Chill for 30 mins. Place on a heated baking sheet and bake the pastry case blind for 15mins. Remove the foil or paper and baking beans and cook for a further 5 minutes.

Method for the filling

Cook the sliced leek in the minimum amount of water for 5-7mins until soft. Drain and return to the dry pan and toss in the butter until well coated. Take off the heat. Beat the eggs, cream and seasonings together. Stir in the leeks with any butter and turn into pastry case. Sprinkle with the cheese. Bake 190C/170C Fan/ Gas 5 for 20-25mins until the custard has set.

KING & STEVENS LTD Lawnmower & Garden Machinery



SALES | SERVICING | REPAIRS | HIRE | PARTS

FOR ALL ENQUIRIES, CONTACT US ON (01403) 864487 EMAIL: HIRE@KINGANDSTEVENS.CO.UK OR VISIT OUR SHOP

A272 Cowfold Road (between Buck Barn and Cowfold) West Grinstead, West Sussex, RH13 8LY

Open Monday - Friday 8am- 5.30pm Saturday - 8.30am - 12.30pm



VEGETABLES & FRUIT DISPLAYED

When judging a collection of vegetables or a class containing mixed vegetables, each kind of vegetable is judged on points, which is governed by the difficulty of producing a perfect dish. The maximum points for a perfect dish will be listed below.

When exhibiting 'Any other Vegetable' or 'Any other Fruit' please use half the numbers quoted below or round up to the next whole number.

VEGETABLES

| Numbers | Max Pts | Numbers | Max Pts |
|---------------------------|---------|------------------------------|---------|
| 6 Asparagus | 15 | 5 Garlic | 12 |
| 3 Aubergines | 18 | 3 Leeks | 20 |
| 9 Beans, Broad | 15 | 2 Lettuce | 15 |
| 9 Beans, Dwarf French | 15 | 2 Marrows | 15 |
| 9 Beans, Runner | 18 | 3 Onions | 20 |
| 4 Beetroot, globe | 15 | 5 Onions, not over 8 ozs | 15 |
| 3 Beetroot, long | 20 | 3 Parsnips | 20 |
| 2 Cabbage | 15 | 9 Peas | 20 |
| 3 Carrots, long | 15 | 9 Radishes | 12 |
| 6 Carrots, other than lon | g 18 | 3 Rhubarb, Natural | 12 |
| 2 Cauliflowers | 20 | 12 Salad Onions | 12 |
| 3 Celery | 18 | 12 Shallots, Exhibition | 18 |
| 6 Peppers, Chilli | 15 | 15 Shallots, Max 1" diameter | 15 |
| 3 Peppers, sweet | 15 | 3 Sweet Corn | 18 |
| 3 Courgettes | 12 | 3 Tomatoes large | 15 |
| 2 Cucumber, indoor | 18 | 9 Tomatoes medium | 18 |
| 2 Cucumber, outdoor | 15 | 15 Tomatoes small | 12 |
| | | 3 Turnips | 15 |

FRUIT

| Numbers | Max Pts | Numbers | Max Pts |
|------------------------|---------|----------------------------|---------|
| 6 Apples | 20 | 1 bunch Grapes (indoor) | 20 |
| 6 Apricots | 16 | 2 bunches Grapes (outdoor) | 16 |
| 20 Blackberries | 12 | 10 Medlars | 8 |
| 20 Gooseberries | 12 | 1 Melon | 18 |
| 20 Raspberries | 12 | 5 Nectarines | 20 |
| 15-17ozs Red Currants | 12 | 5 Peaches | 20 |
| 15-17ozs Black Currant | s 12 | 6 Pears | 20 |
| 9 Damsons | 8 | 9 Plums | 16 |
| 5 Figs | 16 | 15 Strawberries | 16 |

PLEASE DO NOT HESITATE TO ASK CHAIR OR A COMMITTEE MEMBER IF YOU ARE NOT CLEAR ON ANY OF THE RULES AND GUIDANCE ABOVE. CONTACTS ON OPENING PAGES

For a full list of Vegetables and Fruit please consult the R.H.S. Horticultural Show Handbook which the Show Secretary has a copy of.





A welcoming practice offering quality veterinary care, using the latest modern equipment, in a friendly and approachable setting.

HENFIELD 01273 495227


Hawthorn House, High Street Henfield, West Sussex BN5 9DA

www.hawthornvets.co.uk f hawthornvets

PARTRIDGE GREEN 01403 710332

High Street, Partridge Green RH 13 8HU





PARTRIDGE GREEN HORTICULTURAL SOCIETY ANNUAL MEMBERSHIP FORM - 2023

| Name/s | Single Membership £4.00 |
|---------|-------------------------|
| Address | Family Membership £7.00 |
| | |
| Tel | Total |
| Email | |

CONSENT FORM FOR THE GENERAL DATA PROTECTION LEGISLATION

With the implementation of the G.D.P.L. (above) on 25 May 2018 we need your specific consent to continue to keep you informed about P.G.H.S. meetings and activities.

At the moment we may hold your email address and in some cases home address and phone number for communication purposes. We will always send our news without revealing your personal information to third parties (or other members: with the exception of the Committee). We will never share or pass on your details to a third party.

Please sign below to confirm that you are happy for the P.G.H.S. to contact you by email and/or post (please delete as necessary).

Signature

Date

If you have any queries please ask a member of the Committee.







Seed2Design is a floristry training centre based in West Sussex.

Dee Watkins Cert Ed, HDF can help you on your floristry journey, sharing her wealth of knowledge and experience spanning over 35 years.

Seed2Design prides itself on the diverse range of design styles that are taught, they are both a mixture of traditional and contemporary with innovative ideas. You will learn the latest techniques and methods with plenty of opportunity to experiment. The classes have a maximum of 5 people so there is plenty of one to one time. Classes are fun, friendly and informal.

We offer 2 hour workshops that run monthly, you will go home with a beautiful design for your home. These classes are suitable for a hobby or to see if you want to pursue floristry further.

Seed2Design also runs 'Introduction to floristry days' and a 'Business course'.

We also offer NCFE qualifications at level 2 and 3. Perhaps you are looking for a career change? These courses provide you with an extensive foundation of knowledge and skills from which to build on. They focus on the practical with only 4 units of coursework to complete.

You could then go on to study at level 4 to continue your learning journey. Seed2Design Level 4 is our own course teaching you floral art including topics like wall art, structures and recycling.

All enquiries welcome, contact deewatkins@seed2design.co.uk

www.seed2design.co.uk

Dee Watkins 07840419253

17, Canal Road, Yapton, Arundel, West Sussex. BN18 0HD



OLD BARN GARDEN CENTRE

Our Loyalty Programme for Horticultural Clubs

Receive a £2.50 plant voucher for every full £50 spent on garden machinery, furniture, ponds & pumps, fencing, barbecues, paving & other landscape supplies, garden buildings & structures.

Receive a **£1 plant voucher** for every full £10 spent on any other products.

Exclusions apply. Please ask for details.

A24 Worthing Road, Dial Post, Horsham, West Sussex, RH13 8NR

tatesgardencentres (O) tatesgardencentres



www.tatesofsussex.co.uk

tatesgcs